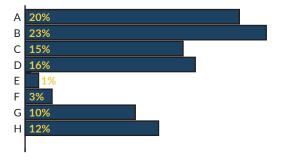
### The following charts represent responses to the multiple-choice questions offered on my mailed and online survey.

**1**. Which one of the following do you believe would do the most to improve Indiana's economy?

### **IMPROVE ECONOMY**

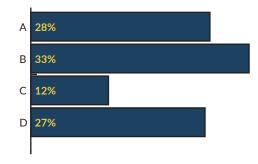
- A) Providing tax relief
- B) Reducing government spending C) Increasing funding for job training and workforce skills
- D) Cutting regulations on businesses
- E) Raising taxes to provide more revenue for the state
- F) Expanding rural broadband
- G) Raising the minimum wage
- H) Lowering energy costs



2. Which one of the following steps do you believe Indiana should take when the state has a budget surplus?

### **BUDGET SURPLUS**

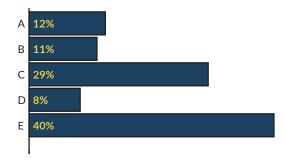
A) Return money directly to taxpayers through a one-time payment
B) Use the surplus to pay down state debt
C) Increase government spending on programs for Hoosiers
D) Permanently reduce taxes



- Which one of the following do you feel would do most to improve K-12 education in Indiana?
- **4.** Do you support or oppose allowing the Attorney General to prosecute crimes if a local prosecutor refuses to do so?

### **IMPROVE K-12 EDUCATION**

- A) Continue to increase funding
- B) Reduce the amount of testing
- C) Pay teachers more
- D) Make schools safer and more secure
- E) Provide parents with more options to send their children to the school of their choice





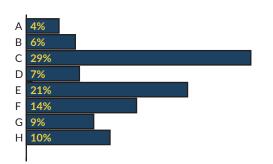
Results calculated using online and mailed-in survey responses from Senate District 9.

The following charts represent responses to the multiple-choice questions offered on my online survey.

5. When the legislature adopts a new state budget during the 2023 session, which one of the following do you think should be the top priority?

### **BUDGET PRIORITIES**

- A) Broadband expansion B) Child care support
- C) Cutting taxes
- D) Funding for job-training programs
- E) Funding for K-12 schools
- F) Paying down debt
- G) Public health funding H) Road funding



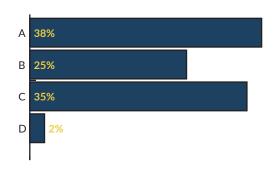
**6.** Which type of tax cut do you think would most benefit Hoosiers?

## TAX CUT

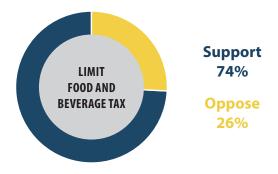
B) Cutting the sales tax C) Cutting property taxes for homeowners

A) Cutting the income tax

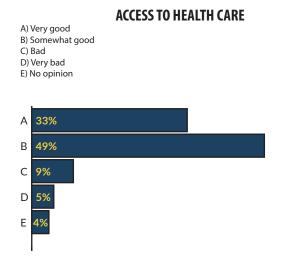
D) Cutting property taxes on business equipment



**7.** Would you support or oppose a law that limits how long a local government can impose a food and beverage tax?



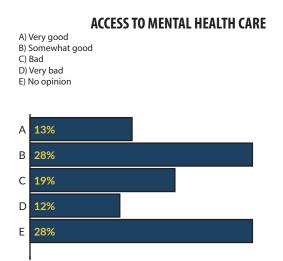
**8.** How would you rate access to health care in your community?



Results calculated using online survey responses from Senate District 9.

The following charts represent responses to the multiple-choice questions offered on my online survey.

**9.** How would you rate access to mental health care in your community?

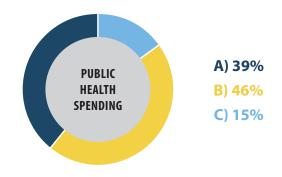


10.

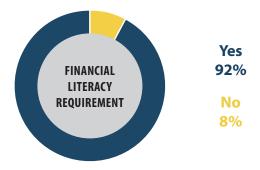
Which of the following reflects your opinion on publichealth spending in Indiana?

### PUBLIC HEALTH SPENDING

A) Indiana should spend more on public health B) Indiana should maintain the current level of spending on public health C) Indiana should spend less on public health



**11.** Should Indiana require high school students to take a financial literacy course covering topics such as setting a personal budget and long-term saving?



**12.** Do you feel more confident that your vote will be counted if you **A**) vote in person or **B**) vote by mail?



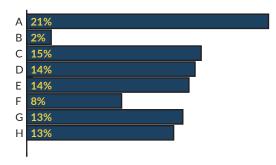
Results calculated using online survey responses from Senate District 9.

The following charts represent responses to the multiple-choice questions offered on my online survey.

Which one of the following is the most important for me to focus on as your state senator?

#### **TOP PRIORITY**

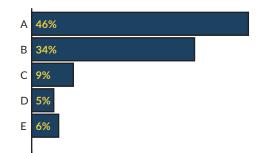
- A) Creating and keeping jobs in Indiana
- B) Expanding rural broadband
- C) Fighting crime and illegal drugs
- D) Holding the line on taxes
- E) Improving education F) Improving local roads and infrastructure
- G) Making health care more affordable
- H) Reducing state government spending



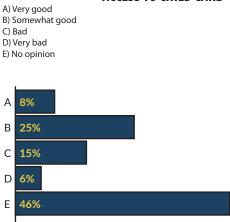
14. How satisfied are you with your access to reliable broadband internet?

### **BROADBAND ACCESS SATISFACTION**

A) Very satisfied B) Somewhat satisfied C) Unsatisfied D) Very unsatisfied E) No opinion



15. How would you rate access to child care in your community?



ACCESS TO CHILD CARE

Results calculated using online survey responses from Senate District 9.